

MAIN HEATING RANGE GUIDE

Combi and system boilers and cylinders.

At Main, we only offer products and services that are straightforward, effective, efficient – and don't break the bank.

That means a wide range of reliable, easy-to-install, low maintenance boilers, cylinders and water heaters – as well as a range of heating controls that save your customers even more money. On top of all that, Main training and support services are there to offer help when you want it.

It's everything you need.

Boiler Plus - what does it mean for you?

The part of the Building Regulations that deals with central heating boilers is undergoing the biggest change since the introduction of condensing boilers in 2005. The change, commonly known as Boiler Plus, affects you when your old boiler is replaced, or you have a new boiler installed where there wasn't one before.



Our range

Of course, we don't just offer boilers and accessories, we also have a range of unvented hot water cylinders and water heaters to complement them. You'll find all the details you need on all our products in this easy-to-understand brochure – including technical specifications and flue options.

Our service

To make it easier for you to get the job done, we offer FREE training courses and technical support, so you'll always have the very latest Main product knowledge. And because our dedicated training centres are spread across the UK, you'll always be within easy reach, wherever you are.

Although our products are easy to install and simple to maintain, sometimes you just need a bit of help and advice. That's why we also have Baxi Customer Support – our service division with a dedicated service centre and field engineers.

You can reach them on 0344 871 1545.

Our heritage

We've been designing and building boilers in the UK for more than 75 years, working to the highest standards and ensuring the highest quality.

It's given us a proud reputation for excellence in our industry – a reputation that's strengthened with each outstandingly reliable boiler, cylinder or water heater we develop.

It all means that when you install Main, you install a product you can depend on to get the job done.

It all means that when vou install Main, vou install a product vou can depend on to get the iob done

It's given us a proud reputation for excellence in our industry – a reputation that's strengthened with each outstandingly reliable boiler, cylinder or water heater we develop.

standards and ensuring the highest quality.

we ve been designing and building boilers in the UK for more than 75 years, working to the nighest



You asked for it...



- 25 and 30kW
- ✓ 29.5kg lift weight
- ✓ Compact cupboard fit
- Front access to all components
- Central top flue
- ✓ Brass hydraulics block
- ✓ Optional stand-off frame

Key features	Benefits		
	✓ Uptional stand-off frame		
5 Year Warranty [†]	For peace of mind		
Outputs 25kW and 30kW	To suit most property sizes BLass hydraulics block		
Compact cupboard fit	Can be installed discreetly Central top flue		
Lightweight	29.5kg lift weight		
Front access to all components	Saves time when servicing, allowing for ease of maintenance and repair		
Fully modulating and highly efficient	Boiler intelligently uses the right amount of fuel to meet the set central heating temperatures, saving money on fuel bills		
Central top flue	For ease of replacement		
Flueing options of up to 20m	Allowing greater flexipility of siting 29.5kg lift weight		
Optional outdoor weather sensor available	Enhances system control and customer comfort		
Ease of service	No special tools or replacement seals required for standard service		
Vertical packaging easy to transport and unpack	Allows for ease of access to all installation accessories from top of the packaging		
Clean aesthetic finish	Boiler casing hides system connections for cleaner finish		
Opentherm interface	Compatible with Baxi uSense wired thermostat		
Rigid filling link For a neater finish			
Rigid filling link	For a neater finish		



Main Eco Compact Combi

We designed the Main Eco Compact Combi after talking to installers across the UK to find out what they want from a combi boiler.

In addition to Main Heating's tried and tested technology, this boiler is cupboard-fit, lightweight, compatible with Baxi uSense wired smart thermostat and has a five year warranty[†].

Compatible accessories



7649277Baxi uSense wired smart thermostat



7683084Baxi IFOS In Flue
Outdoor Sensor Kit



720971601Baxi wired room thermostat



720030701MAIN RF digital 7
day programmable roomstat



720971401Baxi wall mounted 24hr mechanical timer



7703233On wall outdoor sensor

 $^{^\}dagger$ Subject to registration and an annual service. Terms and conditions apply. Visit baxi.co.uk/warranty

Technical specifications

Dimensions and minimum clearances

Boiler dimensions

Width [A]	Height [B]	Depth [C]
390mm	700mm	285mm

Service clearances

Side [D]	Upper [E]	Lower [F]	Front [G]
5mm*	178mm*	200mm*	5mm* in operation
		*451	Omm for servicing





		Main Eco Compact Combi	Main Eco Compact Combi
Main Eco Compact Combi	Units	25kW	' 30kW
Sales code (boiler only)		7714519	7714161
Controls and accessories			
Reset button		Yes	Yes
User adjustable DHW temperature		Yes	Yes
User adjustable CH temperature		Yes	Yes
LED temp/status/fault diagnosis display		Yes	Yes
Integral 24hr electro-mechanical timer (optional 7209	071401)	No	No
Gas			
Natural gas		Yes	Yes
Nominal inlet supply pressure	mbar	20	20
Maximum gas rate	m3/h	2.71	3.26
Propane LPG Heat input central heating (CH)	Idd May Cross(Onlie)	No 22.86	No 22.86
neat input central neating (cn)	kW Max Gross(QnHs) kW Min Gross(QnHs)	6.87	6.87
Heat output CH non-condensing	kW Max (Pn)	20.00	20.00
rieat output crition-condensing	kW min (Pn)	6.20	6.20
Heat output CH condensing	kW max (Pnc)	21.16	21.20
Treat output er reoriaerising	kW min (Pnc)	6.70	6.70
Heat input domestic hot water	kW Max Gross (QnwHs)	25.77	30.00
Heat output domestic hot water	kW Max (Pn)	25.00	30.93
ErP product information	. ,		
NOx	class	6	6
Space heating efficiency class	Ciuss		A
Water heating declared load profile		XL	XL
Water heating efficiency class		A	A
Seasonal space heating energy efficiency	%	93	93
Electrical			
Electrical supply	Volts/Hz	230/50	230/50
Permanent live required	VOILS/TIZ	Yes	Yes
Fitted electrical cable		No	No
Power consumption	Watts	68	68
External fuse rating	Amps	3	3
Internal fuse rating	Amps	F2AH250V	F2AH250V
Ingress protection rating		IPX5D	IPX5D
Integral 'boiler only' frost thermostat		Yes	Yes
Mechanical			
Stand off frame - optional (7715535)		Yes	Yes
Pre-plumbing/wall mounting jig - optional (7715591)		Yes	Yes
Isolating valves		Yes	Yes
Gas supply connection	mm	22	22
Central heating connections	mm	22	22
Domestic hot water connections	mm	15	15
Condensate drain connection	mm	21.50	21.50
Safety discharge connection	mm	15	15
Safety discharge pressure Temporary rigid filling loop included	bar	3 Yes	Yes
, , , , , , , , , , , , , , , , , , , ,		162	163
Hydraulic			
Domestic hot water output (raised 35°C) (max)	I/min	10.2	12.2
Domestic hot water operating flow rate (min)	I/min	2*	2*
Domestic hot water operating pressure (min)	<u>bar</u> bar	0.5	0.5
Domestic hot water system pressure (max)			3
CH safety discharge pressure Integral automatic bypass	bar	Yes	Yes
	litros		7
Integral expansion vessel capacity Max capacity of central heating system	litres litres	100	100
Compartment ventilation requirement	1111/22	No	No
CH system inhibitor required		Yes	Yes
24 hour pump exercise		Yes	Yes
Pump overrun		Yes	Yes
Concentric flue systems			
Concentric flue diameters	mm		60/100 and 80/125
Standard horizontal flue kit length (60/100mm)	mm	685	685
Max equiv length horizontal/vertical (60/100mm)	m	10	10
Max equiv length horizontal/vertical (80/125mm)	m	20	20
Equivalent length per 135° bend	m	0.50	0.50
Equivalent length per 93° bend	m	1.00	1.00
Weights			
Max installation lift weight	kg	29	29
Gross packaged boiler weight	kg	32	32

^{*} Where low flow taps or fittings are intended to be used in the DHW system connected it is strongly recommended that the DHW flow rate DOES NOT fall below 2.5 I/min. This will ensure reliable operation of DHW function

What's inside?

top up valve Drip Tray Overheat Flue Thermostat Sensor Combustion Checking Points Burner Mixing Chamber Ignition and Flame Sensing Electrode Stainless Steel Heat Exchanger Air Inlet Expansion Vessel Fan Water Pressure Sensor Brass Hydraulic Condensate Drain Electrical Power Pressure Gauge

Pressure Lauge

Expansion vessel

Flue solutions

Horizontal concentric flues Ø 60/100mm

Multifit Flue Group A

Item	Description (multifit) flue system	Colour	Specification	Key and OD dimensions	Sales code
1	Horizontal telescopic flue inc. low profile elbow and fixing screws	White pipe/white terminal	315mm-500mm	100mm	720599401
2	Horizontal telescopic flue inc. low profile elbow and fixing screws	White pipe/black terminal	315mm-500mm	100mm	720598701
3	1m flue extension inc. fixing screws	White	1000mm	100mm	720648801
4	93° flue bend inc. fixing screws	White	93°	100mm	720648401
5	135° flue bend inc. fixing screws (pair)	White	135°	100mm	720647901
6	Standard horizontal flue inc. low profile elbow and fixing screws	White pipe/black terminal	685mm	100mm	7222019

Plume displacement kits Ø 60/100mm

Multifit Flue Group A

Item	Description (multifit) flue system	Colour	Specification	Key and OD dimensions	Sales code
7	Plume displacement terminal kit for telescopic flue inc. 1m extension and brackets	White		60mm	720627001
8	Plume displacement terminal kit for telescopic flue inc. 1m extension and brackets	Black		60mm	720622901
9	Plume displacement kit extension and brackets	White	1000mm	60mm	720643401
10	Plume displacement terminal kit inc. 1m extension and brackets	White		60mm	7225717
11	Plume displacement terminal kit inc. 1m extension and brackets	Black		60mm	7225716

Vertical concentric flues Ø 60/100mm

Item	Description (multifit) flue system	Colour	Specification	Key and OD dimensions	Sales code
12	Vertical flue terminal	Black		100mm	5118576
3	1m flue extension inc. fixing screws	White	1000mm	100mm	720648801
4	93° flue bend inc. fixing screws	White	93°	100mm	720648401
5	135° flue bend inc. fixing screws (pair)	White	135°	100mm	720647901



You asked for it...



- √ 15 and 18kW
- 28kg lift weight
- ✓ Compact cupboard fit
- Front access to all components
- Central top flue
- ✓ Brass hydraulics block
- ✓ Optional stand-off frame

Key features	Benefits		
	✓ Optional stand-off frame		
5 Year Warranty [†]	For peace of mind		
Outputs 15kW and 18kW	To suit most property sizes		
Compact cupboard fit	Can pe installed discreetly Central top flue		
Lightweight	58k8 litt meight components		
Front access to all components	Saves time when servicing, allowing for ease of maintenance and repair		
Fully modulating and highly efficient	Boiler intelligently uses the right amount of fuel to meet the set central heating temperatures, saving money on fuel bills		
Central top flue	For ease of replacement		
Flueing options of up to 20m	Allowing greater flexibility of siting		
Ease of service	No special tools or replacement seals required for standard service		
Vertical packaging	Easy to transport and unpack		
Clean aesthetic finish	Boiler casing hides system connections for cleaner finish		



Main Eco Compact System

The new cupboard fit Main Eco Compact System boiler is the perfect choice for homes with more than one bathroom, to satisfy all its hot water needs.

It is easy to install and service, with front access to all components and central top flue, while its five year warranty, good looks and simple controls make it the perfect choice for householders.

Compatible accessories



720644801Baxi programmable
7 day wireless sensor
(2 channel)



720971601Baxi wired room thermostat

 $^{^\}dagger$ Subject to registration and an annual service. Terms and conditions apply. Visit baxi.co.uk/warranty

Technical specifications

Dimensions and minimum clearances

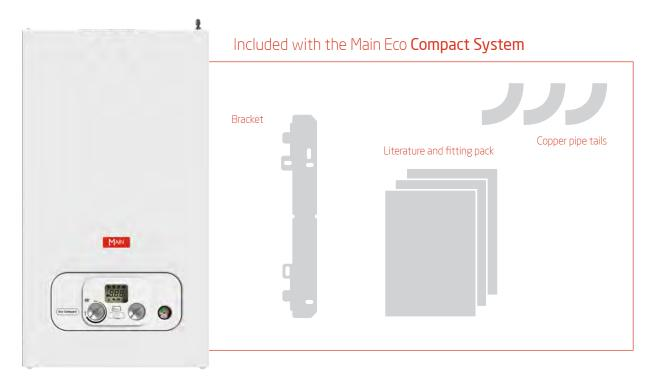
Boiler dimensions

Width [A]	Height [B]	Depth [C]
390mm	700mm	285mm

Service clearances

Side [D]	Upper [E]	Lower [F]	Front [G]
5mm*	178mm*	200mm*	5mm*
		*450	mm for servicing





Main Eco Compact System	Units	Main Eco Compact System 15kW	Main Eco Compact System 18kW
Sales code (boiler only)		7714605	7714606
Controls		,,1,003	,,,,,,,,,,,,,,,,,,,,,,,,,,,,,,,,,,,,,,,
Reset switch		Yes	Yes
User adjustable CH temperature		Yes	Yes
LED operating status display		Yes	Yes
		163	163
Gas			
Natural Gas		Yes	Yes
Nominal inlet supply pressure	mbar	20	20
Maximum gas rate	m3/hr	1.64	1.96
Heat input central heating (CH)	kW max gross (QnHs)	17.16	20.60
	kW min gross (QnHs)	5.15	5.15
Heat output CH non-condensing	kW max (Pn)	15.00	18.00
	kW min (Pn)	4.50	4.50
Heat output CH condensing	kW max (Pnc)	16.2	19.4
	kW min (Pnc)	4.9	4.9
ErP product information			
Nox	class	6	6
Sound power level, indoors			51
Space heating efficiency class	L _{wa} dB	49 A	
, ,		A	A
Electrical			
Electrical supply	Volts/Hz	230/50	230/50
Permanent live required		Yes	Yes
Switched live		Yes	Yes
Power consumption	Watts	46	56
External fuse rating	Amps	3	3
Internal fuse rating	·	F2HA250V	F2HA250V
Boiler IP rating (electrical protection)	Approval category	IPX5D	IPX5D
Integral 'boiler only' frost thermostat		Yes	Yes
Pump overrun		Yes	Yes
'		163	163
Mechanical			
Temporary filling loop - optional (248221)			
Wall mounting jig		Yes	Yes
Isolating valves		Yes	Yes
Gas supply connection	mm	22	22
Central heating connections	mm	22	22
Condensate drain connection	mm	21.5	21.5
Safety discharge connection	mm	15	15
Hydraulic			
Safety discharge pressure	bar	3	3
Integral automatic bypass	bui	Yes	Yes
Integral expansion vessel	litres	7	7
		100	100
Maximum capacity of CH system 24hr pump exercise	litres	Yes	Yes
Pump overrun		Yes	Yes
Concentric flue systems		162	162
Concentric flue diameter	mm	60/100 and 80/12	5
Standard horizontal flue kit length (ø 60/100)	mm	685	685
Maximum equivalent vertical length (ø 60/100)	m	10	10
Maximum equivalent vertical length (ø 80/125)	m	20	20
Equivalent length per 135° bend	m	0.50	0.50
Equivalent length per 93° bend	m	1	1
Weights			
Gross packaged boiler weight	kg	31.2	31.2
Maximum installation lift weight	kg	28.06	28.06

What's inside?

Expansion vessel top up valve Overheat Thermostat Sensor Flue Combustion Checking Points Ignition and Flame Sensing Electrode Burner Mixing Chamber Stainless Steel Heat Exchanger Air Inlet Expansion Vessel Fan Water Pressure Sensor Pump Condensate Drain Electrical Power Pressure Gauge

Pressure Lauge

Flue solutions

Horizontal concentric flues Ø 60/100mm

Multifit Flue Group A

Item	Description (multifit) flue system	Colour	Specification	Key and OD dimensions	Sales code
1	Horizontal telescopic flue inc. low profile elbow and fixing screws	White pipe/white terminal	315mm-500mm	100mm	720599401
2	Horizontal telescopic flue inc. low profile elbow and fixing screws	White pipe/black terminal	315mm-500mm	100mm	720598701
3	1m flue extension inc. fixing screws	White	1000mm	100mm	720648801
4	93° flue bend inc. fixing screws	White	93°	100mm	720648401
5	135° flue bend inc. fixing screws (pair)	White	135°	100mm	720647901
6	Standard horizontal flue inc. low profile elbow and fixing screws	White pipe/black terminal	685mm	100mm	7222019

Plume displacement kits Ø 60/100mm

Multifit Flue Group A

Item	Description (multifit) flue system	Colour	Specification	Key and OD dimensions	Sales code
7	Plume displacement terminal kit for telescopic flue inc. 1m extension and brackets	White		60mm	720627001
8	Plume displacement terminal kit for telescopic flue inc. 1m extension and brackets	Black		60mm	720622901
9	Plume displacement kit extension and brackets	White	1000mm	60mm	720643401
10	Plume displacement terminal kit inc. 1m extension and brackets	White		60mm	7225717
11	Plume displacement terminal kit inc. 1m extension and brackets	Black		60mm	7225716

Vertical concentric flues Ø 60/100mm

Item	Description (multifit) flue system	Colour	Specification	Key and OD dimensions	Sales code
12	Vertical flue terminal	Black		100mm	5118576
3	lmflue extension inc. fixing screws	White	1000mm	100mm	720648801
4	93° flue bend inc. fixing screws	White	93°	100mm	720648401
5	135° flue bend inc. fixing screws (pair)	White	135°	100mm	720647901



You asked for it...



- **J** 15, 18 24, 30kW
- ✓ Only 19.5kg
- ✓ Positive fix wall mounting plate
- Top central flue
- ✓ No pump overrun
- Front and side access

Key features

5 Year Warranty[†]

Outputs 15kW, 18kW, 24kW and 30kW

Only 19.5kg installer lift weight

Compact cupboard fit

Easy fit wall mounting bracket

Front and side access

Top central flue

No pump overrun or permanent live required Industry leading choice of flue lengths,

Benefits

For peace of mind

To suit most property sizes

The lightest boiler available in the UK**

Can be installed in a 290mm deep cupboard

Robust with a positive fix and audible lock so you know it's secure

Servicing is easier and quicker, and no special tools are required

Easy replacement for existing boilers

Saves time and money during installation, and less disruption for the householder

Extensive flue option up to 20 meters for versatile siting and easy replacement

Main Eco Compact Heat

The lightweight Main Eco Compact Heat has the option of a top or rear flue, making it a straightforward replacement for old, standard efficiency rear flue models. The rear flue option gives it a neat, attractive appearance.

Compatible accessories



7212443Twin channel wired programmer



720971601Baxi wired room thermostat

 $^{^\}dagger \, \text{Subject to registration and an annual service. Terms and conditions apply. Visit baxi.co.uk/warranty} \,$

Technical specifications

Dimensions and minimum clearances

Boiler dimensions

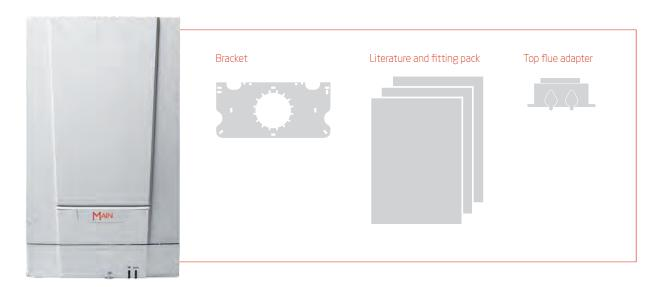
Width [A]	Height [B]	Depth [C]
370mm	625mm	270mm

Service clearances

Side [D]	Upper [E]	Lower [F]	Front [G]
5mm*	190mm*	120mm*	5mm*
		*500	mm for servicing




Included with the Main Eco Compact Heat



		Main Eco Compact	Main Eco Compact	Main Eco Compact	Main Eco Compact
Main Eco Compact Heat	Units	Heat 15kW	Heat 18kW		Heat 30kW
Sales code (boiler only)		7712025	7712026	7712028	7712029
Controls and accessories					
Operating mode selector switch with reset		Yes	Yes	Yes	Yes
User adjustable CH temperature	Range 45°C to 82°C	Yes	Yes	Yes	Yes
LED temp/status/ fault diagnosis display	-	Yes	Yes	Yes	Yes
Twin channel wired programmer	7212443	Optional	Optional	Optional	Optional
Wired room thermostat (optional accessory	720971601	Optional	Optional	Optional	Optional
Gas					
SAP 2009 Annual Efficiency (PCDB/SEDBU	K) %	89%	89%	89%	89%
NOx class	1-5	5	5	5	5
ErP product information					
NOx	mg/kWh	20	21	24	24
Sound power level, indoors	L _{wa} dB	33	34	37	37
Space heating efficiency class		А	А	А	А
Heat input central heating (CH)	kW max gross (QnHs)	18.32	21.75	28.62	34.35
	kW min gross (QnHs)	8.59	8.59	8.59	8.59
Heat output CH (non-condensing)	kW max (Pn)	16	19	25	30
	kW min (Pn)	7.5	7.5	7.5	7.5
Gas supply pipe size	mm	22	22	22	22
Inlet supply pressure (natural gas)	mbar	20	20	20	20
Maximum gas rate	m3/hr	1.75	2.07	2.73	3.27
Mechanical and hydraulic					
Compartment ventilation required		No	No	No	No
Flow/return pipe	mm	22	22	22	22
Condensate discharge pipe connection	mm	21.5	21.5	21.5	21.5
Electrical					
Electrical supply	Volts / Hz	230V / 50Hz	230V / 50Hz	230V / 50Hz	230V / 50Hz
Permanent live required		No	No	No	No
Power consumption	Watts	20	23	33	44
External fuse rating	Amps	3	3	3	3
Internal fuse rating		1.6T	1.6T	1.6T	1.6T
Boiler IP rating (electrical protection)	Approval Category	IPX4D	IPX4D	IPX4D	IPX4D
Pump overrun		No	No	No	No
Concentric flue systems					
Standard telescopic concentric flue	mm	315-500	315-500	315-500	315-500
Horizontal concentric (60/100mm)					
	Max equivalent length (m)	6	6	6	6
_	Reduction Per 135° bend (m) Reduction Per 93° bend (m)	0.5	0.5	0.5	0.5
ן וטוזלטוזנשו לטוזלפוזנוזל (סטג דל אוווווו) — —	m	12	12	12	12
Weights		12	1.0	1.0	12
Gross packaged boiler weight	(Max)kg	19.5	19.5	19.5	19.5
Maximum installation lift weight	kg	21.5	21.5	21.5	21.5
- idxiiiidii iiistallatioi iiit weigilt	^6		21,3	C1.J	

What's inside?



CONTFOIS

Slide out product I.D / serial no. plate



Flue solutions

Horizontal concentric flues Ø 60/100mm

Multifit Flue Group A

Item	Description (multifit) flue system	Colour	Specification	Key and OD dimensions	Sales code
1	Horizontal telescopic flue inc. low profile elbow and fixing screws	White pipe/white terminal	315mm-500mm	100mm	720599401
2	Horizontal telescopic flue inc. low profile elbow and fixing screws	White pipe/black terminal	315mm-500mm	100mm	720598701
3	1m flue extension inc. fixing screws	White	1000mm	100mm	720648801
4	93° flue bend inc. fixing screws	White	93°	100mm	720648401
5	135° flue bend inc. fixing screws (pair)	White	135°	100mm	720647901
6	Standard horizontal flue inc. low profile elbow and fixing screws	White pipe/black terminal	685mm	100mm	7222019

Plume displacement kits Ø 60/100mm

Multifit Flue Group A

Item	Description (multifit) flue system	Colour	Specification	Key and OD dimensions	Sales code
7	Plume displacement terminal kit for telescopic flue inc. 1m extension and brackets	White		60mm	720627001
8	Plume displacement terminal kit for telescopic flue inc. 1m extension and brackets	Black		60mm	720622901
9	Plume displacement kit extension and brackets	White	1000mm	60mm	720643401
10	Plume displacement terminal kit inc. 1m extension and brackets	White		60mm	7225717
11	Plume displacement terminal kit inc. 1m extension and brackets	Black		60mm	7225716

Vertical concentric flues Ø 60/100mm

Item	Description (multifit) flue system	Colour	Specification	Key and OD dimensions	Sales code
12	Vertical flue terminal	Black		100mm	5118576
3	1m flue extension inc. fixing screws	White	1000mm	100mm	720648801
4	93° flue bend inc. fixing screws	White	93°	100mm	720648401
5	135° flue bend inc. fixing screws (pair)	White	135°	100mm	720647901



Flue solutions

Multifit flue kits now come with positive screw fixings for all connections and are available in a choice of lengths to reduce the need for onsite cutting. By popular demand we offer a choice of colours for the terminals to match existing rainwater systems.

The options shown are only compatible with Main Heating Eco Elite Combi and System.

Maximum recommended flue lengths

Main Combi / System	A (60/100 Concentric)	G (80/125 Concentric)
Horizontal	10	20
Vertical	10	20

Horizontal concentric flues Ø 60/100mm

Multifit Flue Group A

Item	Description (multifit) flue system	Colour	Specification	Key and OD dimensions	Sales code
1	Horizontal telescopic flue inc. low profile elbow and fixing screws	White pipe/ white terminal	315mm-500mm	60/100mm	720599401
2	Horizontal telescopic flue inc. low profile elbow and fixing screws	White pipe/ black terminal	315mm-500mm	60/100mm	720598701
3	Horizontal telescopic flue inc. Low profile elbow and fixing screws	White pipe/ brown terminal	315mm-500mm	60/100mm	720642701
4	Standard horizontal flue inc. low profile elbow and fixing screws*	White pipe/ black terminal	685mm	100mm	7222019
6	Flue terminal deflector	White		60mm	720644201
7	Flue terminal deflector	Black		60mm	5111068
8	Flue terminal deflector	Brown		60mm	720644301
9	1m flue extension inc. fixing screws	White	1000mm	100mm	720648801
10	0.5m flue extension inc. fixing screws	White	500mm	100mm	720643001
11	0.25m flue extension inc. fixing screws	White	250mm	100mm	720643101
12	93° flue bend inc. fixing screws	White	93°	100mm	720648401
13	135° flue bend inc. fixing screws	White	135°	100mm	720648501
14	135° flue bend inc. fixing screws (pair)	White	135°	100mm	720647901
17	Stainless steel terminal guard – Ø 60/100	S/S	Stainless steel	100mm	720627901

Plume displacement kits \emptyset 60/100mm

diricrisions	
60mm	720627001
60mm	720643401
60mm	5121369
60mm	5121370
60mm	720622901
60mm	720643301
60mm	720648701
60mm	720648601
100mm	7225717
100mm	7225716
60mm	7211039
60mm	7211041
	60mm 60mm 60mm 60mm 60mm 60mm 100mm 100mm

Vertical concentric flues Ø 60/100mm

Item	Description (multifit) flue system	Colour	Specification	Key and OD dimensions	Sales code
30	Vertical ridge flue terminal	Brown		100mm	720647101
31	Vertical flue terminal	Black		100mm	5118576
32	Roof cover plate			125mm	246143
9	1m flue extension inc. fixing screws	White	1000mm	100mm	720648801
10	0.5m flue extension inc. fixing screws	White	500mm	100mm	720643001
11	0.25m flue extension inc. fixing screws	White	250mm	100mm	720643101
12	93° flue bend inc. fixing screws	White	93°	100mm	720648401
13	135° flue bend inc. fixing screws	White	135°	100mm	720648501
14	135° flue bend (pair) inc. fixing screws	White	135°	100mm	720647901
33	Pitched roof flashing		25°/50°	125mm	5122151
34	Flat roof flashing			125mm	246144



Flue solutions

Horizontal concentric flues Ø 80/125mm

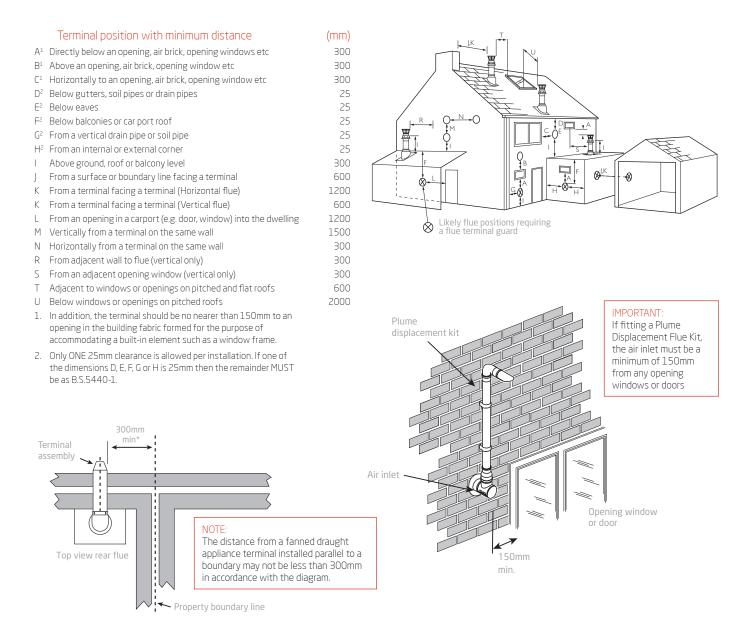
Multifit Flue Group G

Item	Description (multifit) flue system	Colour	Specification	Key and OD dimensions	Sales code
35	Horizontal flue inc. boiler and terminal adaptors	Black		125mm	5118580
36	1m flue extension	White	1000mm	125mm	5118584
37	Flue bend	White	91.5°	125mm	5118588
38	Flue bend (pair)	White	135°	125mm	5118597
39	Pipe support bracket	White	125mm flue pipes	125mm	5118610

Vertical concentric flues Ø 80/125mm

Item	Description (multifit) flue system	Colour	Specification	Key and OD dimensions	Sales code
40	Vertical flue terminal	Black		125mm	5111078
36	1m flue extension	White	1000mm	125mm	5118584
37	Flue bend	White	91.5°	125mm	5118588
38	Flue bend (pair)	White	135°	125mm	5118597
32	Roof cover plate			125mm	246143
41	Flue vertical adaptor	White		100/125mm	5111070
33	Pitched roof flashing		25°/55°	125mm	5122151
35	Flat roof flashing			125mm	246144
39	Pipe support brackets	White	125mm flue pipes	125mm	5118610







Key features

One year parts and labour warranty plus 25 year warranty on stainless steel inner vessel

120, 150, 170, 210, 250 and 300 litre capacity direct and indirect types

Indirect heating coil is factory fitted with an electric immersion heater as back up

Coil in coil heat exchanger

Incoloy 800 alloy sheathed elements

KIWA approved

50mm of polyurethane foam insulation

Benefits

For peace of mind

A cylinder for every style and size of property, to meet all hot water demands

Hot water whenever it is needed

Ensures rapid, energy efficient heat recovery

Designed to resist corrosion

Complies with water regulations and Building Regulation G3

Minimum heat loss and maximum efficiency



Main Unvented Cylinder

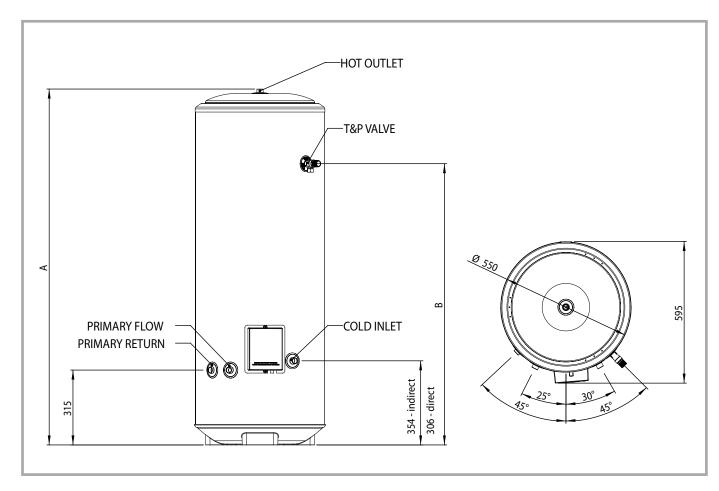
Manufactured in the UK, the Main Unvented Hot Water Cylinder is easy to install, with front access to controls and connections. The coil-in-coil heat exchanger ensures rapid heat recovery and 50mm of factory injected polyurethane foam ensures that heat loss and running costs are kept to a minimum. The inner cylinder is made from high grade stainless steel for a long product life with low maintenance.

The Main Cylinder, together with a Main Eco Compact System boiler or Main Eco Elite System boiler, provides a complete solution for homes with a high demand for hot water.

[†] Subject to registration and an annual service. Terms and conditions apply. Visit baxi.co.uk/warranty

Technical specifications

Dimensions and minimum clearances



Nominal	city Direct Indirect				Coil Heat		Heating			Standing		
Capacity (litres)		Indirect	Dimensions A (mm)	Dimensions B (mm)	kW Rating	Up Time (mins)	Recovery Times	Time Direct (mins)	ErP Rating	Product Code	Heat Loss (kW/h per 24hr)	
120	1		931	616				121	С	720635901	1.47	
120		1	931	616	12.5	27	23	29	В	5133561	1.47	
150	✓		1114	800				152	С	720636001	1.7	
150		1	1114	800	12.5	38	24	37	С	5133562	1./	
170	/		1241	927				173	С	720636101	1.02	
170		1	1241	927	16	33	25	35	С	5133563	1.92	
210	1		1499	1184				215	С	720636201	2.2	
210		1	1499	1184	16	41	29	43	С	5133564	2.3	
250	1		1752	1437				260	D	720636301	2.22	
250		/	1752	1379	18	40	30	43	D	5135327		
300	1		2065	1751				315	D	720636401	2.52	
300		1	2065	1694	19	47	35	49	D	5135328	2.52	



Installation

Main unvented cylinders must be installed by a competent installer in accordance with local regulations:

England and Wales - Building regulation G3.

Scotland - Technical standards P3.

N. Ireland - Building regulation P5.

Fixing - Feet on bottom moulding for floor mounting.

Plumbing connections - Inlet/Outlet, 22mm compression fittings / ¾" BSP parallel thread.

Primary coil - 22mm compression fittings / ¾" BSP parallel thread.

Temperature and pressure relief valve - 15mm compression outlet.

Cold water control – Integrated cold water control set comprising pressure reducing valve and strainer – factory set at 3.5 bar, expansion relief valve – factory set at 6 bar and check valve. 22mm compression fittings.

Mains pressure - Min 1.5 bar, Max 16 bar. A 2-port motorised valve is supplied with indirect models.

Flow rates - Up to 55 litres per minute @ 6 bar pressure.

Operating pressure - 3.5 bar.

Expansion relief valve pressure - 6.0 bar.

Operating temperature - Recommended 60°C. Adjustable 10-70°C.

Water expansion - Remote expansion vessel

12 litre vessel supplied with 120 and 150 litre models.

18 litre vessel supplied with 170 and 210 litre models.

24 litre vessel supplied with 250 and 300 litre models.

 $\begin{tabular}{ll} \textbf{Minimum water supply requirements-} & \textbf{Recommended minimum supply pressure-} 1.5 & \textbf{bar}/20 \end{tabular} I/min flow rate.$

If there are any doubts about water supply pressure or flow rates, please contact our Specification Advice Team to discuss on 0845 026 4620.

Secondary circulation – Via $22 \times 22 \times 15$ mm swept tee, which should be fitted to the inlet pipework. Secondary Circulation is not recommended for direct units being used with off-peak electricity tariffs.

Pressure testing - Units are tested to 15 bar.

Tundish – 15mm compression inlet and 22mm compression outlet.

Electrical

Indirect models - Controls should be wired to the boiler, programmer etc., in accordance with the control scheme being used.

 $\label{lem:polestander} \begin{tabular}{ll} \textbf{Direct models -} Connection is direct to terminals in the immersion heater which must be permanently connected to the supply through a double-pole lined isolating switch with a minimum breaking capacity of 13A. \end{tabular}$

All electrical wiring must conform to the latest IEE Wiring Regulations.

Element

Long-life removable Incoloy 800 sheathed element, rated 3.0kW @ 240V. Direct models are fitted with two 3.0kW immersion heaters as standard.

Outer casing

A combination of resilient thermoplastic mouldings and plastic coated corrosion proofed steel sheet.

Thermal insulation

CFC/HCFC free (ODP ZERO) fire retardant expanded polyurethane. 50mm thickness.

Inner container

High grade stainless steel, pressure tested to 15 bar.

Primary coil

22mm diameter stainless steel. Coil-in-coil design for improved performance.

Thermostat

Element thermostat adjustable from 10°C to 70°C.

Safety features

Temperature and pressure relief valve, factory set to operate at 10 bar and 90°C. High limit thermostat, factory set at 80°C. Direct models – Manually re-settable cut-out on heating element operates at 80°C.

Indirect models

Must be wired in series with the supplied two-port motorised valve to provide primary over temperature protection.

Anode

None required.

Approvals

KIWA approved for water regulations and building regulation G3.

Manufactured in the UK in a BS EN ISO 9001:2008 registered factory. CE marked for compliance with LVD, EMC and pressure equipment directives.

Controls and accessories

The range of Main Eco Compact controls that can be fitted quickly and simply.



720971601Baxi wired room thermostat



720971401Baxi wall mounted
24hr mechanical timer



7212444Baxi single channel wired programmer



7212438Baxi single channel wired programmable thermostat



720030701MAIN RF digital 7
day programmable roomstat



720644801 BAXI programmable 7 day wireless sensor (2 channel) (twin channel programmer for system)



7649277Baxi uSense wired smart thermostat



7683084Baxi IFOS In Flue
Outdoor Sensor Kit



7703233On wall outdoor sensor



7715591Main Eco Compact pre-plumb jig



248221 Multifit filling loop



7665482Multifit Easy-Fill

How we can help



Baxi Customer Support

- Team of experts with products at hand to support installation, service and repair
- Further technical support and how-to videos available at baxi.co.uk

Call us on **0344 871 1525**



Baxi Genuine Parts

- Approved parts for Baxi products
- Guaranteed quality, safety and reliability
- Nationwide network of approved stockists
- Lifetime support for Baxi products
- Range of heating essentials available

Call our knowledgeable and helpful team on **0344 871 1540** or visit **baxi.co.uk/baxi-genuine-parts.htm** to identify parts and find your nearest stockist



Training

- Practical, hands on training
- Free of charge product training
- A range of specialist courses
- Expert trainers, all accredited, former heating engineers
- Training centres across the UK

Visit baxi.co.uk/training or call 0344 335 4207



Baxi Works

Sign up to **Baxi Works**, Baxi's online loyalty scheme for installers. Benefits include:

- Same or next day engineer call out from Baxi Customer Support*
- Free Gas Safe notification and easy warranty registration
- Scan your barcodes using the Baxi Toolbelt App
- Free annual service reminders sent to your customers on your behalf
- Free listing on baxi.co.uk to receive homeowner leads
- Earn points for every boiler you register

Visit **baxiworks.co.uk** to find out more



Events

Visit Baxi Area Sales Managers at your local merchant for an opportunity to get your hands on the latest Baxi boilers and discuss developments in the heating industry.

For more information visit baxievents.co.uk



Literature

You can order all the literature you need for you and your customers, including:

- Range guides
- Product brochures for consumers
- Installation instructions
- User guides
- Instructions for discontinued products

Call the Baxi literature hotline on **0344 871 1525** or contact your local Baxi Area Sales Manager.

All our literature can be downloaded from our website **baxi.co.uk**

^{*} Full Baxi Works terms and conditions apply.





0344 871 1525

Opening hours

Monday - Friday, 8.00am - 6.00pm Weekends and bank holidays, 8.30am - 2.00pm We are open 365 days a year.

Please note calls may be monitored or recorded.



mainheating.co.uk



info@mainheating.co.uk



Main Heating **Brooks House**

Follow us













This brochure is printed on paper sourced from well managed forests and other controlled sources, using vegetable based inks. Please recycle this brochure when you have finished with it.

Baxi policy is one of continual improvement and development. The right to change specification and appearance without prior notice is reserved. The reproduction of colours is as accurate as photographic and printing processes allow. The consumer's statutory rights are not affected. e&oe